**Military Technical College** Kobry El-Kobbah, Cairo, Egypt



7<sup>th</sup> International Conference on **Chemical & Environmental Engineering** 27 - 29 May, 2014.

## CEEB-4

# **Equilibrium Sorption of Cationic Dye From Aqueous Solution Using Low-Cost Agriculture Waste**

E. Ashour<sup>1</sup>, Maha A. Tony<sup>2,3</sup>

#### **Abstract**

Bare palm fibre was investigated for its ability to perform as a suitable sorbent for methylene blue dye from aqueous solution. The effect of sorbent dose and temperature was investigated using a batch sorption technique. The results revealed the potential of palm fibre, an agricultural waste, as a low-cost sorbent for the dye examined. The isotherm data were closely fitted to the Langmuir and Frendlich equations and the dye sorption capacity of palm increased as the sorbent dose decreased. Maximum saturated monolayer sorption capacity of bare palm branches for methylene blue dye was investigated. Reaction parameters such as change in particle size of the sorbent material, sorbent mass, air flow rate, initial dye concentration and the medium temperature were also evaluated. In addition, relationships between sorbent dose and Langmuir; Frendlich constants were developed and are presented. The principal conclusions of the study are that the reaction follows the pseudo first order reaction kinetics.

#### **Keywords:**

Bare palm branches, sorption, dye, isotherm, reaction kinetics

Chemical Engineering Department, Faculty of Engineering, EL-Minia University, EL-Minia, Egypt, 61111

Green Chemistry Centre of Excellence, Department of Chemistry, University of York, York, UK, YO10 5DD

Basic Engineering Science Department, Faculty of Engineering, Minoufiya University, Minoufiya, ShebinElkoum, 32511, Egypt

#### 1. Introduction

In Egypt, industry represents a significant proportion of total wastewater discharges. The volume of water used by industry in Egypt in the year 2000 was estimated to be  $6.1 \times 10^9$  m<sup>3</sup>, which is expected to be  $8.6 \times 10^9$  m<sup>3</sup>/year by the year 2025 [1]. Amongst the most highly polluting wastewater sources is the textile and dyeing industry which consumes large volumes of water primarily in the dyeing and finishing operations where dyes are extensively used [2]. The discharge of dye wastewater to receiving waters could potentially degrade water quality and impact on human health due to the toxic and carcinogenic effects of some dyes [3-5].

Methylene blue dye is a cationic dye discharged to the natural environment as a result of human activities. For instance, it is widely used in colouring paper, temporary hair colouring, dyeing cotton and wools, and coloring of paper stocks. The removal of such dye from any wastewater is of utmost importance due to the serious environmental damage that can occur as a result of contact with it. Even though Methylene blue is not considered to be a very toxic dye it can reveal very harmful effects on the living things, particularly in the case of people. After inhale symptoms such as difficulties in breathing, vomiting, diarrhea and nausea can occur in humans [6, 7].

As a result of the total ban on the importation of textile and leather products by the Government of Egypt, there has been increased activity in the local textile, finishing and dyeing industries to meet the demands for textile and coloured products. Large volumes of wastewater are therefore generated during the dyeing and finishing processes which are usually characterized by components high in both colour and organic content [2, 8]. The majority of these dyes are synthetic in nature and are usually composed of aromatic rings in their structure, which makes them carcinogenic and mutagenic [9], inert and non-biodegradable when discharged into waste streams [10]. Therefore, the treatment of such wastewater containing soluble dyes requires virtually complete removal followed by safe disposal [11].

Sorption of coloured components from aqueous solutions has proven to be an excellent way to treat such effluents and is also a cost effective technique. Several studies have shown that numerous low-cost materials have been successfully applied in the removal of dyes from aqueous solution, some of which are peat for Basic Blue 69 and Acid Blue 25 [10], giant duckweed for Methylene Blue [12], Neem leaf powder for Brilliant Green [13], rice husk for Malachite Green [14], sugar cane dust for basic dyes [15], tree fern for Basic Red 13 [16], and Fuller's earth for Methylene Blue [17]. Mittal, , and Kurup [18] applied the hen feather for Indigo Carmine removal. In addition, Bulut et al., [19] used bentonite for Congo Red removal. Mittal et al. [20] used activated charcoal for yellow ME 7 GL industrial dye effluent removal. Furthermore, carboxymethyl cellulose, polyvinyl alcohol and chemically treated rice husk biomass was used for the biosorption of Everdirect Orange-3GL and Direct Blue-67 dyes [21]. Additionally, Mittal et al. [22] applied hen feather as a cheap adsorbent material for wastewater effluent contaminated with Congo dye. However, it is noted from the literature there is a lack in the using of the bare palm branches as a cheap sorbent material.

The search for new, readily available and economical sorbents in developing countries, like Egypt, is ongoing to meet the purification needs for the large volume of textile industry effluents produced on a daily basis. One possible suitable sorbent for these wastes is the use of natural fibrous materials and research by Onwuka et al. [23] has shown that there is a considerable volume of household wastes and crop residues that might be suitable. According to their findings, over 66% of the palm kernel and its fibre are burnt, a little above 5% is used as feed for animals and over 29% is left unused in the fields.

This study is aimed at investigating the possibility of using bare palm branches, a local readily available agricultural waste product in Egypt, for the removal of Methylene blue from

aqueous solution. This class of dyes is the most problematic, because they tend to pass through conventional treatment systems unaffected. The system variables examined include: sorbent dose, initial concentration of the dye, and temperature. Isotherm studies for the batch experiments described below, and the development of an isotherm model, were undertaken. In addition, the kinetic order was investigated.

#### 2. Materials and methods

## 2.1. Experimental Materials

A simulated industrial textile wastewater was synthetically prepared using Methylene Blue Dyestuff (C<sub>16</sub>H<sub>18</sub>N<sub>3</sub>SCl.3H<sub>2</sub>O; molecular weight: 373.9) supplied by Merck.

Bare palm branches were used as sorbent material to remove the dye. Received bare palm branches from El-Minia city, in the south of Egypt were first washed thoroughly with water to remove all foreign materials, dirt and fibers then cut it to small pieces of about 1 to 2 mm in size (16 to 8 BSS). The cleaned branches are dried at 383 K for 3 hours in a drying oven until it is completely dry. Chemically, the branches moisture content is 15.9%, rich in organic matter (92.99%). **Ultimate analysis** of branches which is carbon, nitrogen, sulphur, phosphorous and potassium was 53.94%, 0.78%, 0.37%, 0.37% and 0.21%, respectively.

The Brunauer-Emmett-Teller (BET) surface analysis which was carried using an automated adsorption apparatus (Micromeritics Pulse Chemisorbs 2705) shows (9.13  $\text{m}^2/\text{g}$  and 19.6  $\mu\text{m}$ , values) for surface area and pore diameter, respectively.

## 2.2. Experimental Methods

#### 2.2.1. Isotherm experiment (Batch adsorption experiment)

Equilibrium uptake of dye ions was investigated at 303 K with a sorbent mass of 1.0 g (16 BSS, particle size) of palm fibre in contact with 25 ml of dye solutions which were prepared in distilled water at concentrations ranging from 100 to 400 mg/L. The solution with the branches was mechanically shaken at 200 rpm and 303 K for 5 hours. Thereafter, the samples were centrifuged at 400 rpm for 15 minutes to separate the sorbent material. Subsequently, the equilibrium concentration of the dye remaining in solution was determined spectrophotometrically (the  $\Lambda$  of 661 nm is provided the maximum sample absorbance).

In this study, the adsorption data were analyzed using Langmuir and Freundlich adsorption isotherm models to describe the sorption equilibrium.

The Langmuir isotherm is based on the assumption that maximum adsorption corresponds to a saturated monolayer of solute molecules on the adsorbent surface. The linear form of the Langmuir isotherm is represented as follows:

$$\frac{C_e}{q_e} = \frac{1}{K_L a_L} + \frac{1}{K_L} C_e \tag{1}$$

where  $C_e$  is the equilibrium dye concentration (mg  $L^{-1}$ ),  $q_e$  is the mass of dye adsorbed per unit mass of adsorbent (mg  $g^{-1}$ ),  $K_L$  and  $a_L$  are the Langmuir constants related to the adsorption capacity and rate of adsorption, respectively.

The Freundlich isotherm model is applicable to a highly heterogeneous surface:

$$\ln(q_e) = \ln K_F + \frac{1}{n} \ln C_e \tag{2}$$

where  $K_F$  relate to the adsorption capacity of the adsorbent and n is a measure of the adsorption intensity. The magnitude of the coefficient, 1/n, gives an indication of how favourable the adsorption is; values of n > 1 represent favorable adsorption conditions [10].

#### 2.2.2. Kinetic study

The experimental set-up is principally consists of air compressor, flow meter and Perspex column (75 mm inside diameter and 600 mm height) and distributor (5 mm thickness and 1.0 mm hole diameter). The column was filled with the dye solution before each run at concentrations ranging from 10 and 40 mg/L and the sorbent masses added were 1, 3, 4 and 5 g (16 BSS, particle size). A gas stirring technique was used to contact the sorbent and the dye solution. The fixed bed column , illustrated in Fig. 1, was connected to an air supply system which enabled the air flow rate and temperature to be controlled.

The kinetic studies describe the rate of adsorption and the time to reach equilibrium. Kinetic modelling is useful to optimize wastewater treatment design. Pseudo first order and second order kinetic models were examined, in particular, in the context of methylene blue adsorption by bare palm branches.

#### 2.3. Analytical Methods

The residual dye concentrations of the samples were measured after the reaction time using a spectrophotometer (SHIMADZU-UV 1601, Model TCC-240A).

#### 3. Results and discussions

#### 3.1. Preliminary adsorption studies

#### 3.1. 1. Effect of contact time

The contact time studies were carried out to understand the trend of dye adsorption over a period of time at 40 mg/L dye concentration by taking fixed amount (1.00 g) and particle size of 1 mm which equals to 16 BSS (Tyler screen mesh equivalents) [23] of the bare palm branches. Figure 2 showed the amount of the dye adsorbed per unit mass of adsorbent  $(q_t)$  increased with increasing time before reaching a plateau. The equilibrium is achieved after a contact time of approximately 4 h. However, to allow some factor of safety at higher dye concentrations, all the experiments were carried out with 5 h of contact time. There was no noticeable improvement in dye removal when the contact time was prolonged. The initial high rate of dye uptake may be attributed to the existence of the bare surface; however, the number of available adsorption sites decreased as the concentration of dye adsorbed increased [24]. This observation of 4 hours contact time was also reported by Mittal et al., [22] for Eosin dye removal onto De-oiled waste Soya adsorbent.

### 3.1.2. Effect of adsorbate concentration and temperature

The adsorption behaviours of methylene blue dye on bare palm branches was examined in concentrations ranging from 100 to 400 mg/L, at a fixed sorbent of 1.00 g of 16 BSS particle size and 303 K. The experimental results reveal that sorption was more favourable for the lower initial dye concentrations than the higher ones. This finding is due to the increase in availability of surface active sites resulting from the increased adsorbent/adsorbate ratio [25, 26]. This result in accordance with Gupta t al., [27] for azo dye removal using TiO<sub>2</sub>, nevertheless, Mittal and Gupta [28] recorded that the sorption of azo dye Eriochrome Black T onto bottom ash and de-oiled soya is increased with increasing the concentration uptake.

The adsorption was studied with initial dye concentration of 40 mg/L, temperatures 303, 343, 353 and 363K, using adsorbent mass of one g (16 BSS, particle size) with constant shaking (200 rpm, 5 hr) to illustrate the effect of temperature on the sorption isotherm. Fig. 3 represented that sorption capacity decreased with an increase in temperature. This decrease in sorption capacity with temperature is due to the enhancement of the desorption step in the sorption mechanism indicating that the process is exothermic [29]. It is known that decreasing sorption capacity with increasing temperature is mainly due to the weakening of sorptive forces between the active sites on the palm kernel fibre and anionic dye species [15], and also between adjacent dye molecules on the sorbed phase. The conventional mechanism of a physisorption system is that an increase in temperature usually increases the rate of approach to equilibrium, but decreases the equilibrium capacity [15]. However, this finding is not in agreement with Gupta et al. [26] and Mittal et al. [22] who found the reaction is endothermic in the treatment of dyes using de-oiled soya and hen feather, respectively.

## 3.1.3. Effect of mass and particle size of sorbent

The effect of the sorption capacity on the removal of methylene bue dye was examined by varying the sorbent masses of 1.0, 2.0, 3.0 and 5.0 g by fixing other conditions. It is apparent from (Fig. 4a) that by increasing the dose of the bare palm branches, the number of sorption sites available for sorbent interaction is increased, thereby resulting in the increased percentage dye removal from the solution. The decrease in sorbent capacity may be attributed to: (a) the increase in sorbent dose at constant dye concentration and volume leads to unsaturation of sorption sites [30 -31]; (b) particulate interaction such as aggregation resulting from high sorbent dose [31]. Such aggregation would result in a decrease in total surface area of the sorbent and an increase in diffusional path length [30]. Those results of increasing the sorption capacity with increasing the sorbent amount in agreement with the previous findings of Mittal et al., [32], Kuo and Acharya [33], Mittal et al. [22], Daraei et al. [34].

Three different particle sizes, 16, 14 and 8 BSS which is equivalent to 1.00, 1.2 and 2.00 mm, respectively, of bare palm branches (1.00 g of adsorbent, 40 mg/L dye solution concentration) were examined to investigate the effect of particle size on the sorption process (Fig. 4b). The maximum sorption capacity was achieved at 16 BSS particle size. The increase in the particle size may lead to unsaturation of sorption sites and particulate interaction such as aggregation resulting from high sorbent dose [30-31]. Thus, total surface area of the sorbent is decreased and an increase in the diffusional path length due to the decrease in available surface area [30]. For larger particles, the diffusion resistance to mass transfer is high and most of the internal surface of the particle may not be utilized for adsorption and so the amount of dye adsorbed is relatively small. This phenomenon of increasing the sorption capacity with decreasing the adsorbent size was previously mentioned by Mittal, et al., [22] for dye sorption with de-oiled waste soya.

#### 3.2. Adsorption isotherms

The adsorption isotherm is the relationship between the amount of a substance adsorbed and its concentration in the equilibrium solution at a constant temperature. The applicability of the isotherm models, namely Langmuir and Freundlich, to the adsorption study was assessed by comparing the correlation coefficients, R<sup>2</sup> values.

As shown in Fig. 5 Langmuir isotherm was chosen to show the maximum adsorption capacity. The values of maximum adsorption capacity can be obtained from the slope of the plot of  $C_e/q_e$  versus  $C_e$ . The correlation coefficient of the Langmuir isotherm,  $R^2$  is 0.94. The essential characteristics of the Langmuir isotherm can be expressed in terms of a dimensionless constant as shown in Table 1 for different conditions.

In addition, Freundlich isotherm is applied by plotting of ln qe versus ln Ce in Fig. 5 shows a straight line with a correlation coefficient of 0.98. The constants  $K_F$  and 1/n were determined from the plot and are presented in Table 1.

As seen from Table 1, a high regression correlation coefficient was shown by the Freundlich model, and indicates that the Freundlich model was suitable for describing the sorption equilibrium of dye by bare palm. Similar results were reported for dye adsorption on powder and flakes chitosan [35].

## 3.3. Adsorption kinetics

The study of the adsorption kinetics describes the resistance to solute transfer from the solution to the boundary layer at the solid-liquid interface to the pore water and then to the solid. It is well known that adsorption kinetics is mainly controlled by the following steps:

- 1. Solute molecules transfer from the solution to the boundary film;
- 2. Solute molecules transfer from the film to the surface of the sorbent (external diffusion);
  - 3. Diffusion from the surface to intra-particle sites and
  - 4. Interaction of solute molecules with the available sites on the internal surface [29].

The evolution of the adsorption process can be followed by measuring the number of particles adsorbed per unit time. Many kinetic models have been proposed for the adsorption of solutes on solids. They include, amongst others, the pseudo-first order kinetic model and the pseudo-second order model. Examination of the results presented in Table 2 shows that the adsorption data fitted best to the pseudo-second order rate equation since the correlation coefficient is close to one and higher than that for the first order.

## **Conclusions**

The present study demonstrated that bare palm branches, which are abundantly available in Egypt, is an efficient sorbent for the removal of dye in water and it may be an alternative to more costly adsorbents such as activated carbon. The removal rate is reached in only 4 hours contact time time. Furthermore, only 2 g/l adsorbent mass is accepted for dye removal; however, maximum sorption capacity is accepted at 16 BSS particle size of the bare branches. The batch studies clearly suggest that bare palm sorbent exhibits almost 100% adsorption at lower concentrations of the dye. Equilibrium data fitted well with the Freundlich model, which suggests a heterogeneous coverage of dye molecules on the surface of the bare palm branches. Moreover, the kinetic data were best fitted to pseudo-second order kinetic model.

#### References

- [1] A. Abde-Satar, Water quality assessment of River Nile from IDFO to Cairo. Egyptian J. aquatic res. 31 (2005) 200-223.
- [2] H. Abdel-Shaf, and R. Aly. Water Issue in Egypt: Resources, Pollution and Protection Endeavors, CEJOEM 8: 1 (2002), 3-21.
- [3] D. Georgiou P. Melidis, and A. Aivasidis, Gimouhopoulos, K. Degradation of azoreactive dyes by ultraviolet radiation in the presence of hydrogen peroxide, Dyes Pigments 52 (2002) 69–78.
- [4] N. Daneshvar, and A. Khataee, Removal of Azo Dye C.I. Acid Red 14 from Contaminated Water using Fenton, UV/H<sub>2</sub>O<sub>2</sub>, UV/H<sub>2</sub>O<sub>2</sub>/Fe(II), UV/H<sub>2</sub>O<sub>2</sub>/Fe(III) and UV/H<sub>2</sub>O<sub>2</sub>/Fe(III)/Oxalate Processes: A Comparative Study, J. Environ. Sci. Health 41 (2006) 315–328.

- [5] G. Muthuraman, and K. Palanivelu. Transport of textile dye in vegetable oils based supported liquid membrane. Dyes Pigments 70 (2006) 99-104.
- [6] K. Pirkannicmi and M. Sillanpaa, Heterogeneous water phase catalysis as an environmental application: a review. Chemosphere 48 (2002) 1047.
- [7] H. Altaher, X and E. ElQada, Investigation of the treatment of colored water using efficient locally available adsorbent. Int. J. Energy Environ. 2(6) (2011) 1113-24.
- [8] S., Papic, N. Koprivanac, A. Bozic, and A. Metes, Removal of some reactive dyes from synthetic wastewater by combined Al(III) coagulation/carbon adsorption process. Dyes Pigments 62:3 (2004) 291-298.
- [9] A. Mittal, and S. Gupta, Biosorption of cationic dyes by dead macro fungus Fomitopsis carnes: batch studies. Water Sci. Technol. 34: 10 (1996) 81-87.
- [10] Y. Ho and G. McKay, Sorption of dye from aqueous solution by peat. Chemical Eng. J. 70 (1998) 115–124.
- [11] W. Weber, and J. Morris. Advances in water pollution research. New York: Pergamon Press. 1964.
- [12] P. Waranusantigul, P. Pokethitiyook, M. Kruatrachue, and E. Upatham. Kinetics of basic dye (Methylene blue) biosorption by giant duckweed (Spirodela polyrrhiza). Environ. Poll. 125 (3) (2003) 385-92.
- [13] K. Bhattacharyya, and A. Sarma, Adsorption characteristics of the dye, Brilliant Green, on neem leaf powder. Dyes Pigments 5: 3 (2003), 211-222.
- [14] Y. Guo, H. Zhang, N. Tao, Y. Liu, J. Qi, and Z. Wang, Adsorption of malachite green and iodine on rice husk-based porous carbon. Mater. Chem. Phys. 82: 1 (2003), 107-115
- [15] Y. Ho, W. Chiu, and C.Wang, Regression analysis for the sorption isotherms of basic dyes on sugarcane dust. Bioresource Technology 96: 11 (2005), 1285-1291.
- [16] Y. Ho, T. Chiang, and Y. Hsueh, Removal of basic dye from aqueous solution using tree fern as a biosorbent. Process Biochem. 40: 1 (2005) 119-124.
- [17] G. Atun, G. Hisarli, W. Sheldrick, and M. Muhler, Adsorptive removal of Methylene blue from colored effluents on fuller's earth, J. Colloid Interface Sci. 261: 1 (2003) 32-39.
- [18] A. Mittal, J. Mittal and L. Kurup, Utilization of Hen Feathers for the Adsorption of Indigo Carmine from Simulated Effluents. J. Environ. Protection Sci.1 (2007) 92-100.
- [19] E. Bulut, M. Ozacar, I. Ayhan, and A. Sengil, Equilibrium and kinetic data and process design for adsorption of Congo Red onto bentonite, J. Hazard. Mater. 154 (2008) 613–622.
- [20] A. Mittal, A., R. Jain, J. Mittal, S. Varshney, and S. Sikarwar, Removal of Yellow ME 7 GL from industrial effluent using electrochemical and adsorption techniques. <u>Int. J.</u> Environ. Poll. 43 (2008) 308 323.
- [21] Y. Safa and H. Bhatti, Adsorptive removal of direct dyes by low cost rice husk: Effect of treatments and modifications, African J. Biotechnol. 10: 16 (2011) 3128-3142.
- [22] A. Mittal, V. Thakur, J. Mittal, and H. Vardhan, Process development for the removal of hazardous anionic azo dye Congo red from wastewater by using hen feather as potential adsorbent, Desalin. Water Treat. 1-11, (2013) (doi: 10.1080/19443994.2013.785030)
- [23] C. Onwuka, P. Adetiloye, and C. Afolami, Use of household wastes and crop residues in small ruminant feeding in Nigeria. Small Ruminant Res. 24: 3 (1997) 233-237.
- [24] K. Bhattacharrya, and S. Gupta.. Pb(II) uptake by kaolinite and montmorillonite in aqueous medium: influence of acid activation of the clays, Colloid Surface A: Physicochemical Engineering Aspects 277 (2006) 191–200.

- [25] S.Patil, S. Renukdas, and N. Patel, Removal of methylene blue, a basic dye from aqueous solutions by adsorption using teak tree (Tectona grandis) bark powder. International Journal of Environmental Science 1: 5 (2011) 711-726.
- [26] V. Gupta, A. Mittal, D. Jhare, and J. Mittal, Batch and bulk removal of hazardous colouring agent Rose Bengal by adsorption techniques using bottom ash as adsorbent, RSC Advance 2 (2012) 8381–8389.
- [27] V. Gupta, R. Jain, A. Mittal, T. Saleh, A. Nayak, S. Agarwal, and S. Sikarwar Photocatalytic degradation of toxic dye amaranth on TiO2/UV in aqueous suspensions. Mater. Sci. Eng. 32 (2012) 12–17.
- [28] A. Mittal and V. Gupta, Adsorptive removal and recovery of the azo dye Eriochrome Black T, Toxicol. Environ. Chem. 92 (2010): 1813–1823.
- [29] E. Demirbas, M. Kobya, E. Senturk, and T. Ozkan, Adsorption Kinetics for the Removal of Chromium(VI) from Aqueous Solutions on the Activated Carbons prepared from Agricultural Wastes. Water SA 30 (2007) 533-539.
- [30] A. Shukla, Y. Zhang, P. Dubey, J. Margrave, and S. Shukla, The role of sawdust in the removal of unwanted materials from water. J. Hazard. Mater. 95 (2002) 137-52.
- [31] L. Yu, S. Shukla, K. Dorris, A. Shukla, and J. Margrave, Adsorption of chromium from aqueous solutions by maple sawdust. Journal of Hazardous Material 100 (2003) 53-63.
- [32] A. Mittal, V. Thakur, and V. Gajbe, Evaluation of adsorption characteristics of an anionic azo dye Brilliant Yellow onto hen feathers in aqueous solutions. Environ. Sci. Poll. Res. 19 (2012) 2438-2447.
- [33] K. Kuo, R., Acharya, , Fundamentals of Turbulent and Multiphase Combustion Appendix E: Particle size-U.S. sieve and Tyler screen mesh equivalents, John Wiley & Sons, Inc., (2012) pp. 795-797.
- [34] H. Daraeia, A. Mittalb, J. Mittalb, and H. Kamali, Optimization of Cr(VI) removal onto biosorbent eggshell membrane: experimental & theoretical approaches. Desal. Water Treat. 1–9 (2013) (doi: 10.1080/19443994.2013.787374).
- [35] A. Ahmad, S. Bhatia, N. Ibrahim, and S. Sumathi, Adsorption of residual oil from palm oil mill effluent using rubber powder. Brazilian J. Chem. Eng. 22 (2005) 371-379.

## Figure caption:

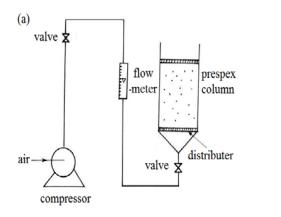




Fig.1 Experimental set-up (a) Schematic diagram; (b) Photograph of the experimental set-up

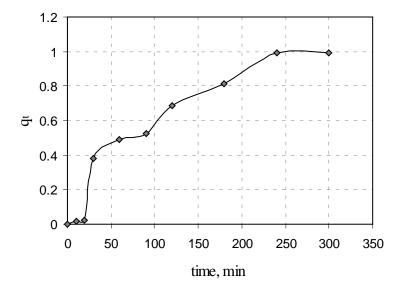


Fig. 2 Effect of contact time on the adsorption of dye by palm branches

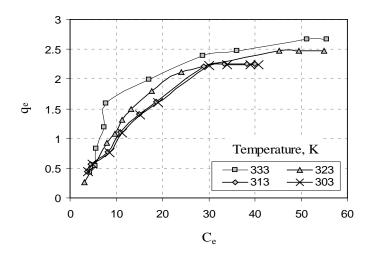


Fig. 3 Effect of temperature variation on the dye adsorption

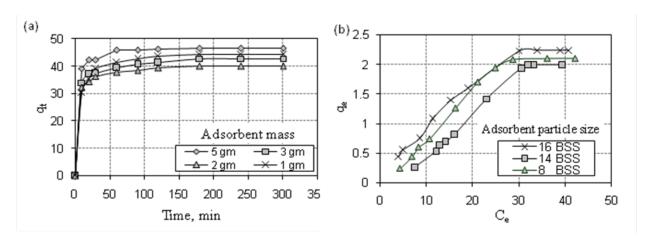


Fig. 4 Effect of sorbent material on sorption: (a) sorbent mass; (b) sorbent particle size

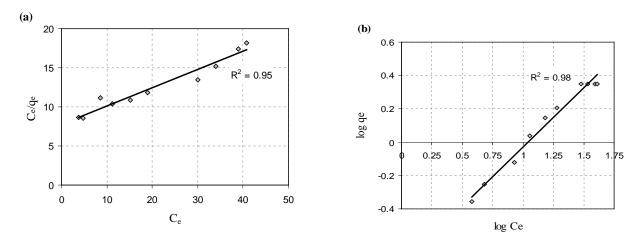


Fig. 5 Isothermal curves of bare palm adsorption (1.0 mm particle size, 30 °C) (a) Langmuir (b) Freundlich (b)

Proceeding of the 7 <sup>th</sup> I	<b>CEE Conference</b>	27-29 May 2014
-------------------------------------	-----------------------	----------------

CEEB-4

11/11

**Tables** 

Table 1 Comparison of Langmuir and Freundlich constants for the dye adsorption on bare palm branches

	Langmuir			Freundlich			
Adsorption condition	$K_L$ , $(dm^3/g)$	$a_L$ , $(dm^3/mg)$	q <sub>max</sub> , (mg/g)	$\mathbb{R}^2$	$K_F$ , $(dm^3/g)$	n	$\mathbb{R}^2$
(8.0 0BSS particle size, 30 °C)	0.041	0.0097	4.17	0.49	0.023	0.79	0.97
(14.00 BSS particle size, 30 °C)	0.735	0.0051	14.30	0.13	0.069	1.11	0.95
(16.00 BSSparticle size, 30 °C)	0.129	0.0303	4.277	0.94	0.182	1.41	0.98
(16.00 BSS particle size, 40 °C)	0.137	0.3282	4.185	0.95	0.193	1.43	0.98
(16.00 BSS particle size, 50 °C) (16.00 BSS particle size, 60 °C)	0.146 0.167	0.0372 0.0433	3.918 3.849	0.86 0.89	0.192 0.273	1.42 1.65	0.86 0.82

R<sup>2</sup>: Correlation factor

Table 2 Comparison of first and second order reaction kinetic constants for the dye adsorption on the bare palm branches

Adsorption condition		Pseudo-first order kinetic model		Pseudo-second order kinetic model		
Air flow rate (cm <sup>3</sup> /min)	Initial concentration Of the dye (mg/dm³)	Mass adsorbent (g)	K <sub>1</sub> (*10 <sup>2</sup> ), (min <sup>-1</sup> )	$R^2$	K <sub>2</sub> (*10 <sup>3</sup> ), (g.mg <sup>-1</sup> min <sup>-1</sup> )	R <sup>2</sup>
20	376.8	5.0	-0.008	0.3	0.0066	0.001
40	376.8	5.0	-0.009	00.6	0.0076	0.99
60	376.8	5.0	-0.008	0.6	0.0076	0.99
80	376.8	5.0	-0.005	0.3	0.0012	0.99
80	97.8	5.0	-0.008	0.2	0.0200	0.99
80	198.7	5.0	-0.020	0.8	0.0039	0.99
80	296.5	5.0	-0.008	0.5	0.0025	0.99
80	376.8	5.0	-0.01	0.3	0.0120	0.99
80	376.8	1.0	-0.008	0.6	0.0050	0.99
80	376.8	2.0	-0.009	0.9	0.0080	0.99
80	376.8	3.0	-0.009	0.6	0.0060	0.99
80	376.8	5.0	-0.008	0.3	0.0012	0.99

 $R^2$ : Correlation factor;  $K_1$  and  $K_2$  are first and second reaction kinetics, respectively